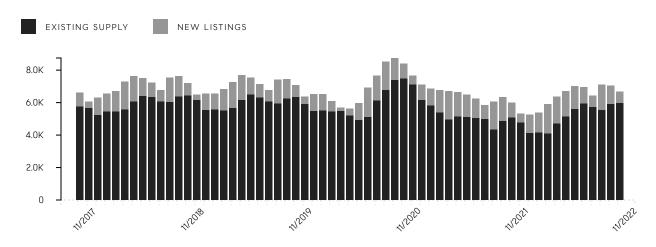


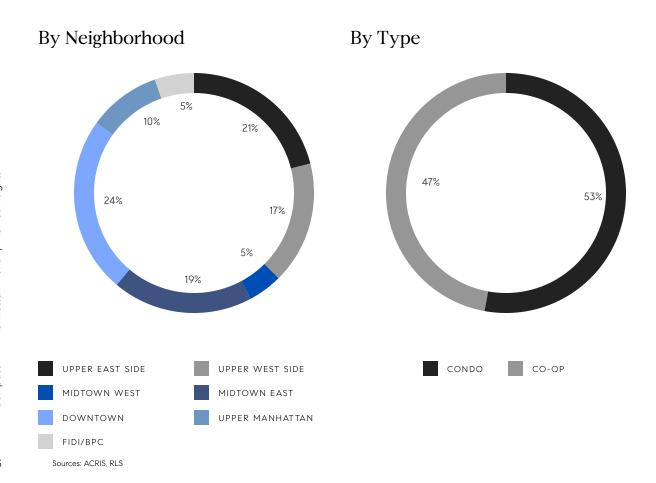


Manhattan Market Insights November 2022

INVENTORY

Total Inventory

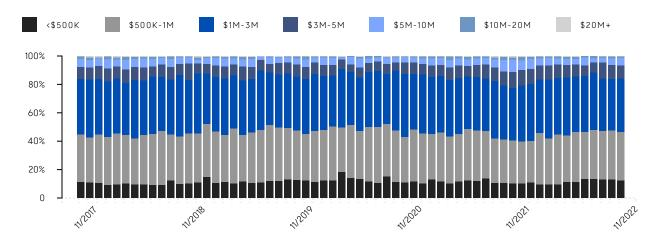


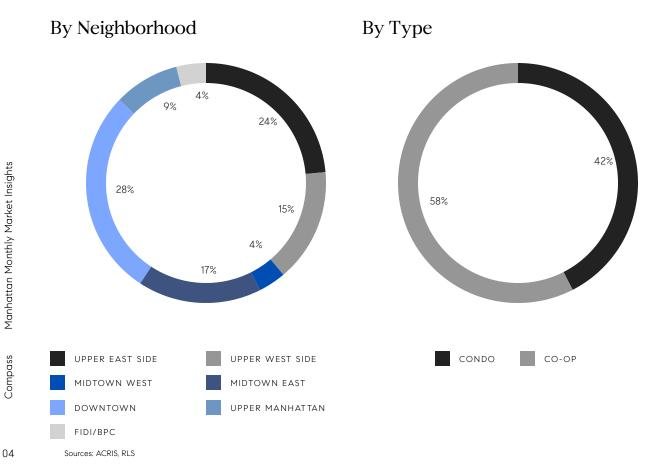


Manhattan Market Insights November 2022

CONTRACTS SIGNED

Market Share By Price (Last Ask)





Manhattan Monthly Market Insights

Manhattan Market Insights November 2022

OVERALL

	NOV 2022	OCT 2022	% CHANGE	NOV 2021	% CHANGE
AVERAGE SALE PRICE	\$2,020,613	\$1,912,427	5.7%	\$1,896,515	6.5%
MEDIAN SALE PRICE	\$1,175,000	\$1,064,735	10.4%	\$1,100,000	6.8%
AVERAGE PRICE PER SQUARE FOOT	\$1,561	\$1,487	5.0%	\$1,417	10.2%
AVERAGE DAYS ON MARKET	159	144	10.4%	177	-10.2%
AVERAGE DISCOUNT	5%	6%		6%	
INVENTORY	6,688	7,049	-5.1%	6,015	11.2%
CONTRACTS SIGNED	737	769	-4.2%	1,360	-45.8%

Average Price Per Square Foot



Manhattan Monthly Market Insights

Manhattan Market Insights November 2022

CONDOS

	NOV 2022	OCT 2022	% CHANGE	NOV 2021	% CHANGE
AVERAGE SALE PRICE	\$2,746,560	\$2,704,347	1.6%	\$2,782,431	-1.3%
MEDIAN SALE PRICE	\$1,650,000	\$1,500,178	10.0%	\$1,680,000	-1.8%
AVERAGE PRICE PER SQUARE FOOT	\$1,829	\$1,756	4.2%	\$1,701	7.5%
AVERAGE DAYS ON MARKET	189	167	13.2%	210	-10.0%
AVERAGE DISCOUNT	5%	6%		7%	
INVENTORY	3,536	3,700	-4.4%	3,152	12.2%
CONTRACTS SIGNED	313	324	-3.4%	663	-52.8%

Average Price Per Square Foot



Manhattan Monthly Market Insights

Sonno

Manhattan Market Insights November 2022

CO-OPS

	NOV 2022	OCT 2022	% CHANGE	NOV 2021	% CHANGE
AVERAGE SALE PRICE	\$1,306,603	\$1,336,486	-2.2%	\$1,162,614	12.4%
MEDIAN SALE PRICE	\$795,000	\$810,000	-1.9%	\$760,000	4.6%
AVERAGE PRICE PER SQUARE FOOT	\$1,078	\$1,077	0.1%	\$1,009	6.8%
AVERAGE DAYS ON MARKET	133	130	2.3%	153	-13.1%
AVERAGE DISCOUNT	5%	6%		5%	
INVENTORY	3,152	3,349	-5.9%	2,863	10.1%
CONTRACTS SIGNED	424	445	-4.7%	697	-39.2%

Average Price Per Square Foot



COMPASS



Compass makes no representations or warranties, express or implied, with respect to future market conditions or prices of residential product at the time the subject property or any competitive property is complete and ready for occupancy or with respect to any report, study, finding, recommendation or other information provided by Compass herein. Moreover, no warranty, express or implied, is made or should be assumed regarding the accuracy, adequacy, completeness, legality, reliability, merchantability or fitness for a particular purpose of any information, in part or whole, contained herein. All material is presented with the understanding that Compass shall not be deemed to provide legal, accounting or other professional services. This is not intended to solicit the purchase or sale of any property. Any and all such warranties are hereby expressly disclaimed. Equal Housing Opportunity.

© Compass. All Rights Reserved. This information may not be copied, used or distributed without Compass' consent.